









Safe Harbor Statement

All numbers are consolidated. Except for statements in respect of historical matters, the statements contained in this release are "forward-looking statements" within the meaning of Section 27A of the U.S. Securities Act of 1933 and Section 21E of the U.S. Securities Exchange Act of 1934. Such forward-looking statements involve known and unknown risks, uncertainties and other factors, which may cause the actual performance, financial condition or results of operations of D-Link Corporation to be materially different from any future performance, financial condition or results of operations implied by such forward-looking statements.





Agenda

- > Industry Outlook
- > Product Drivers
- Overall Business Updates

All numbers consolidated except otherwise specified. 2Q/06 numbers are pro forma ..



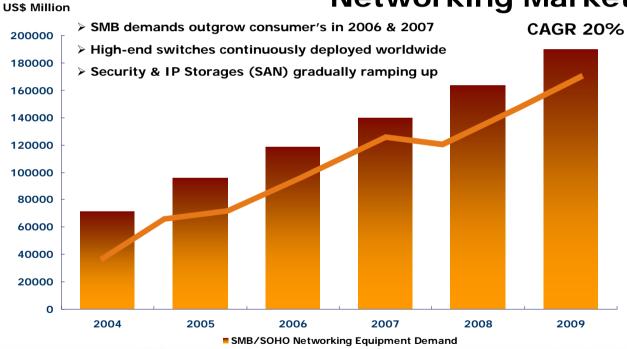


Industry Outlook





WW SMB and SOHO Networking Market

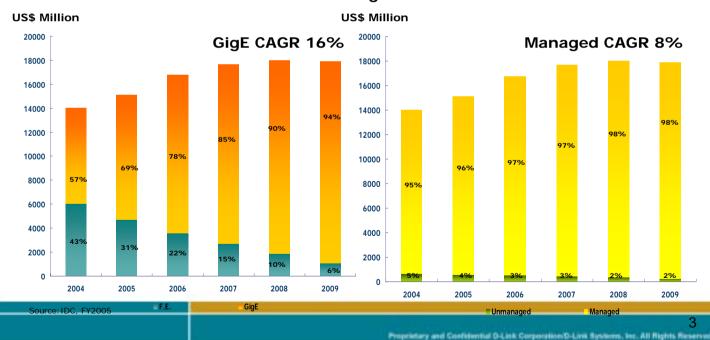






Switching

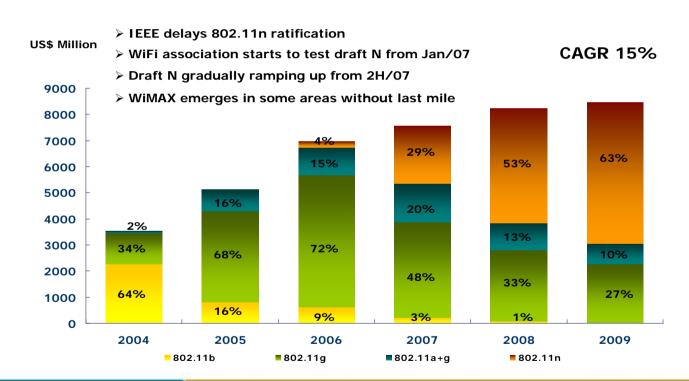
- > LAN switching market growth remains solid
- > L2 & L3 outgrow L4-L7
- > Modular declines but stackable grew







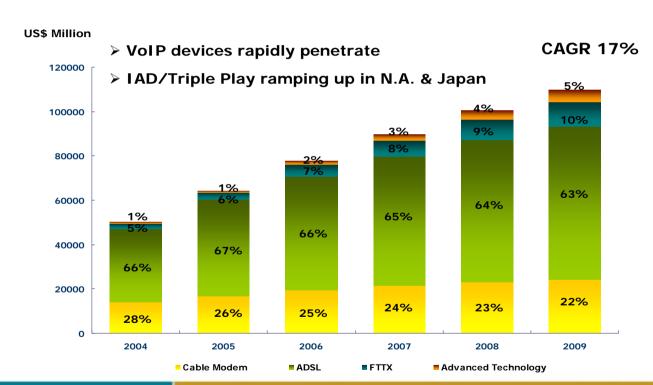
WLAN







Broadband



Source: IDC, FY2005





Product Drivers





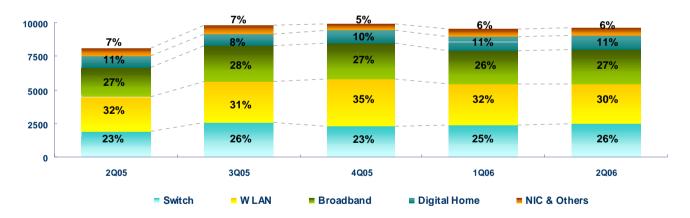
Revenue by Products Consolidated

2Q/06 revenue YoY comparison:

- > Switch grew 32%
- > WLAN increased 13%

- ➤ Broadband up 21%
- ➤ Digital Home rose 13%

NT\$ Million



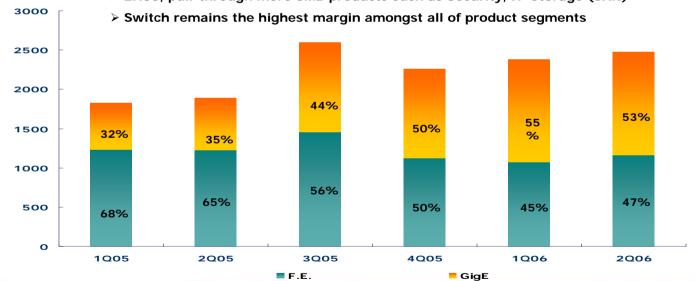


NT\$ Million



Switch Sales Breakdown

- > In terms of D-Link consolidated switch sales, GigE officially crossovers FE in 1Q06
- > High-end switch sales in 1H06 delivered over 110% YoY growth
- > 2H06, pull-through more SMB products such as Security, IP Storage (SAN)

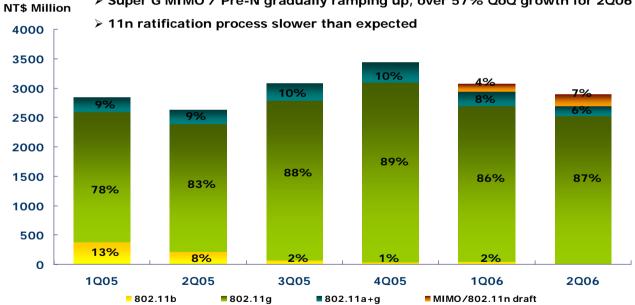






WLAN Sales Breakdown

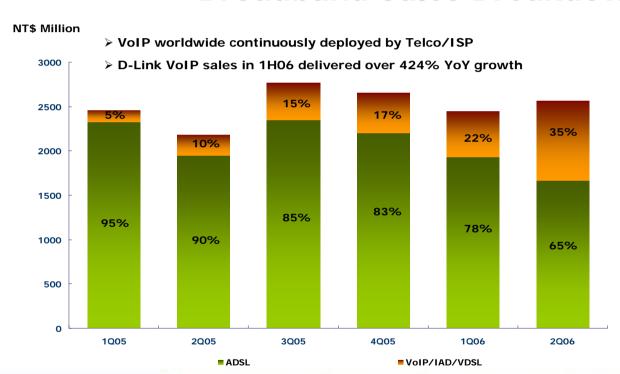
- > In terms of D-Link WLAN Breakdown, 11g remains the largest pie
- > Super G MIMO / Pre-N gradually ramping up, over 57% QoQ growth for 2Q06







Broadband Sales Breakdown







Overall Business Updates



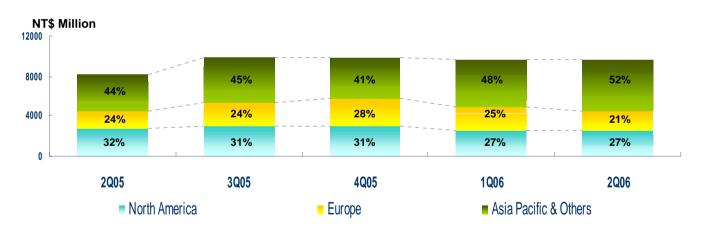


Revenue by Regions Consolidated

2Q/06 revenue YoY comparison:

- > N.A. seasonally dropped by 1%
- > Europe was up 2.5%

- > AsiaPac & Others jumped 42%
- > In NT\$ terms, WW 2Q revenue grew 19%

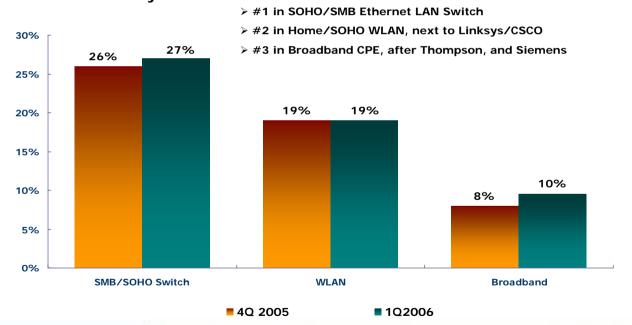






Dominance in Key Segments

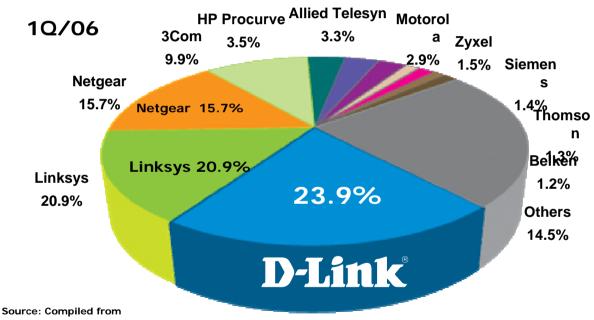
Market Shares by Products D-Link is, in unit terms,







#1 in SOHO/SMB Market



In-Stat Q1 2006 Wireless LAN Equipment Market Share Report In-Stat Q1 2006 Ethernet LAN Switch Market Share Report In-Stat Q1 2006 Broadband Equipment Market Share Report





New Products Releases

22 New Product Announcements in Q2,

Including XStack Switches, KVM Switch, Wireless Router, Wireless Internet Camera, Wireless Print Server, VoIP Gateway, Network Storage Array, and Security Adapter

Xstack SAN Array Storage

• iSCSI SoC over 65,000 I-O/s



- Single 10GbE or 8x1GbE Port
- Up to 6 Tera-Bytes of Data Space in 15 SATA RAID bays

Xstack Wireless Gb Switch



- stack up to 32 units, 768 Gb ports
- optional 10Gb uplink
- Upgradeable to wireless

Gigabit Wireless Office Router

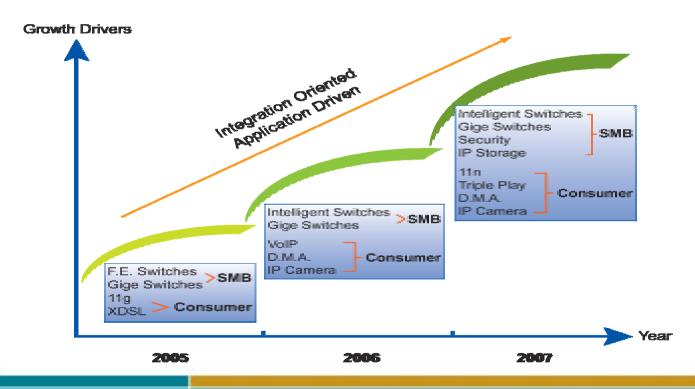


- All-in-One Wireless Router, Print Server, and VoIP Enhancer
- Double Firewall (SPI and NAT) for Advanced Security





Growth Strategy

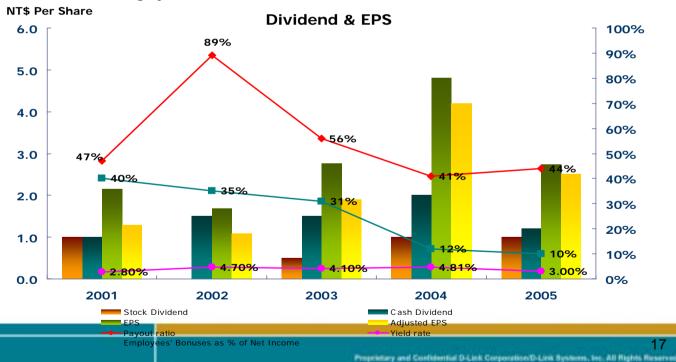






High Dividend Payout

- > Payout more cash over stock > Limited employees' bonuses dilution
- > High yield rate







Longer Term Business Model

	FY04	FY05	FY06*	Model**
Sales Growth(%)	29%	13%	15-20%	20%
Gross Margin (%)	33%	31%	31-32%	32%
Operating Margin (%)	8%	7%	7-8%	7%
Tax Exp. (% of PBT)	12%	25%	15-20%	20%
ROE (%)	22%	14%	14-15%	15%

^{*} FY 06 Figures are all estimated & pro forma

^{**} Assuming deconsolidation of Alpha





Q & A

For complete financial and press releases, please visit http://ir.dlink.com